Standard Practice for Sampling Using a Trier Sampler¹

This standard is issued under the fixed designation D 5451; the number immediately following the designation indicates the year of original adoption or, in the case of revision, the year of last revision. A number in parentheses indicates the year of last reapproval. A superscript epsilon (ϵ) indicates an editorial change since the last revision or reapproval.

1. Scope

- 1.1 This practice covers sampling using a trier. A trier resembles an elongated scoop as shown in Fig. 1. The trier is used to collect samples of granular or powdered materials that are moist or sticky and have a particle diameter less than one-half the diameter of the trier.
- 1.2 The trier can be used as a vertical coring device only when it is certain that a relatively complete and cylindrical sample can be extracted.
- 1.3 This standard does not purport to address all of the safety problems, if any, associated with its use. It is the responsibility of the user of this standard to establish appropriate safety and health practices and determine the applicability of regulatory limitations prior to use.

2. Referenced Documents

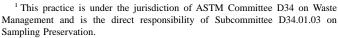
- 2.1 ASTM Standards:
- D 4687 Guide for General Planning of Waste Sampling²
- D 5088 Practice for the Decontamination of Field Equipment Used at Non-Radioactive Waste Sites³
- D 5283 Practice for Generation of Environmental Data Related to Waste Management Activities: Quality Assurance and Quality Control Planning and Implementation²

3. Summary of Practice

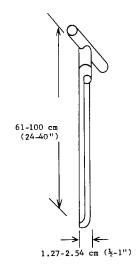
3.1 As a coring device, the trier is pushed into the material to be sampled and is turned to cut the core. The core is then removed from the hole.

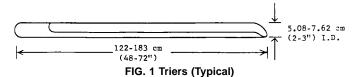
4. Significance and Use

- 4.1 This practice is applicable to sampling soils and similar fine-grained cohesive materials. This practice is to be used by personnel who are to acquire the samples.
- 4.2 This practice should be used in conjunction with Guide D 4687, which covers sampling plans, safety, quality assurance, preservation, decontamination, labeling, and chain-of-custody procedures; Practice D 5088, which covers the decontamination of field equipment used at waste sites; and Practice D 5283, which covers project specifications and practices for



Current edition approved Aug. 15, 1993. Published October 1993.





environmental field operations.

5. Sampling Equipment

5.1 The trier should be made from materials that are compatible with the substances being sampled and with the tests or analyses to be performed. Either stainless steel or polytetrafluoroethylene-coated metal will be suitable for most situations (see Fig. 1).

6. Sample Containers

6.1 Plastic, glass, or other nonreactive containers should be used. Refer to Guide D 4687 for further information on containers.

7. Procedure

- 7.1 Record appropriate information and observations on the sample location.
- 7.2 If sampling soils, remove surface vegetation or debris, or both, from the area of sample extraction.

² Annual Book of ASTM Standards, Vol 11.04.

³ Annual Book of ASTM Standards, Vol 04.08.



- 7.3 For core sampling, proceed as follows:
- 7.3.1 Insert the trier approximately perpendicular to the surface of the material and rotate (one or two times) to cut a core
- 7.3.2 Pull the core out of the hole slowly. Do not allow additional overburden material to become part of the sample. Inspect the core surface, and note the appearance of any irregularities (for example, scratches, pock marks, and pebbles). Also inspect the core for breakage. If breakage has occurred and the core does not satisfy minimum length

requirements, discard it and extract another from an immediately adjacent location.

- 7.4 Transfer the sample into a suitable container using a clean spatula. Seal the container and affix a label.
 - 7.5 Complete the field logbook and chain-of-custody forms.
- 7.6 Decontaminate the used equipment in accordance with Practice D 5088.

8. Keywords

8.1 sampling; soil sampling; trier; waste

The American Society for Testing and Materials takes no position respecting the validity of any patent rights asserted in connection with any item mentioned in this standard. Users of this standard are expressly advised that determination of the validity of any such patent rights, and the risk of infringement of such rights, are entirely their own responsibility.

This standard is subject to revision at any time by the responsible technical committee and must be reviewed every five years and if not revised, either reapproved or withdrawn. Your comments are invited either for revision of this standard or for additional standards and should be addressed to ASTM Headquarters. Your comments will receive careful consideration at a meeting of the responsible technical committee, which you may attend. If you feel that your comments have not received a fair hearing you should make your views known to the ASTM Committee on Standards, at the address shown below.

This standard is copyrighted by ASTM, 100 Barr Harbor Drive, PO Box C700, West Conshohocken, PA 19428-2959, United States. Individual reprints (single or multiple copies) of this standard may be obtained by contacting ASTM at the above address or at 610-832-9585 (phone), 610-832-9555 (fax), or service@astm.org (e-mail); or through the ASTM website (www.astm.org).